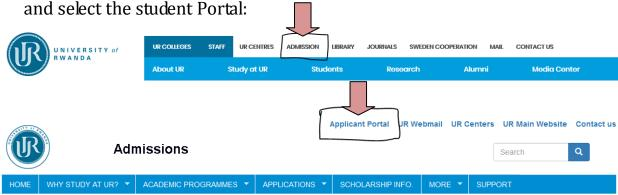


A. Instructions for Registration

- 1. Students must check if he/she has been **admitted** or **promoted**.
- 2. Students are allowed to start the registration process only if he/she has paid the required fees at the **UR/College Bank Account** available in the **Bank of Kigali**.
- 3. For all payments, students must use their UR reference numbers as they appear on the acceptance letters or Student Cards. (Any error on the bank slip should be reported to College Finance Unit).
- 4. During the payment of the required fees, students must use Urubuto System in Bank of Kigali (BK).
- 5. Online Registration requires Internet connectivity.
- 6. The online registration will close on **10**th **November 2019 midnight**.

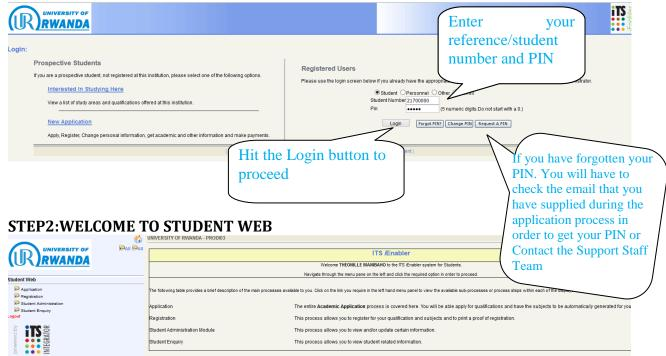
B. Online registration guidelines

The Online registration link is accessible at UR website, Click on Admission and select the student Portal.





STEP1:LOGIN THE STUDENT WEB

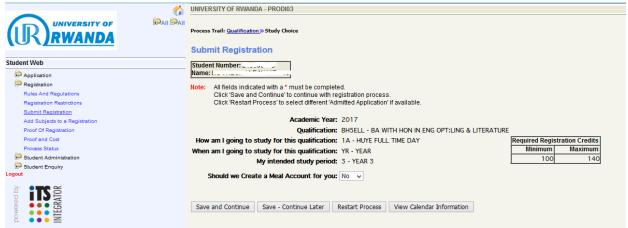


STEP3:ACCEPTING RULES AND REGULATIONS

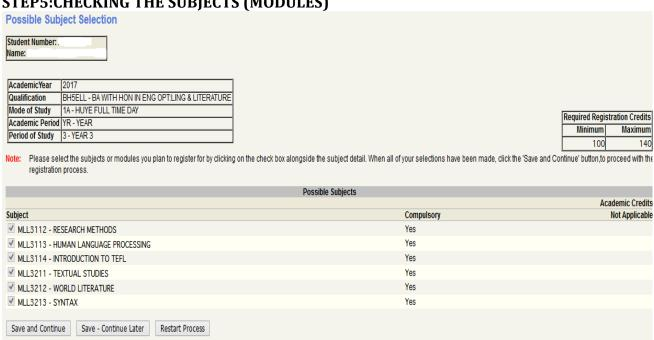




STEP4:SUBMIT REGISTRATION

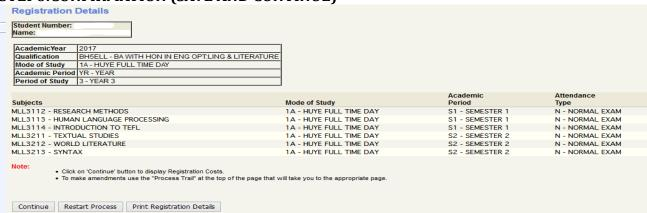


STEP5:CHECKING THE SUBJECTS (MODULES)

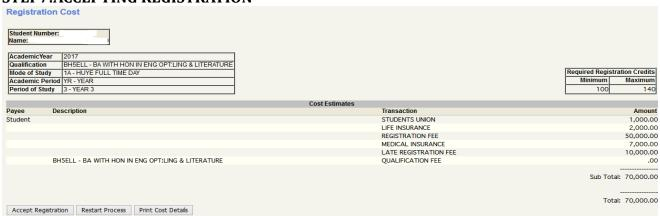




STEP6:CONFIRMATION (SAVE AND CONTINUE)



STEP7:ACCEPTING REGISTRATION





Congratulations!! You can

Now print your "Proof of Registration"